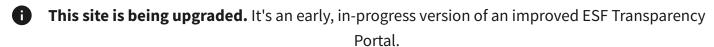
An official website of the United States government Here's how you know



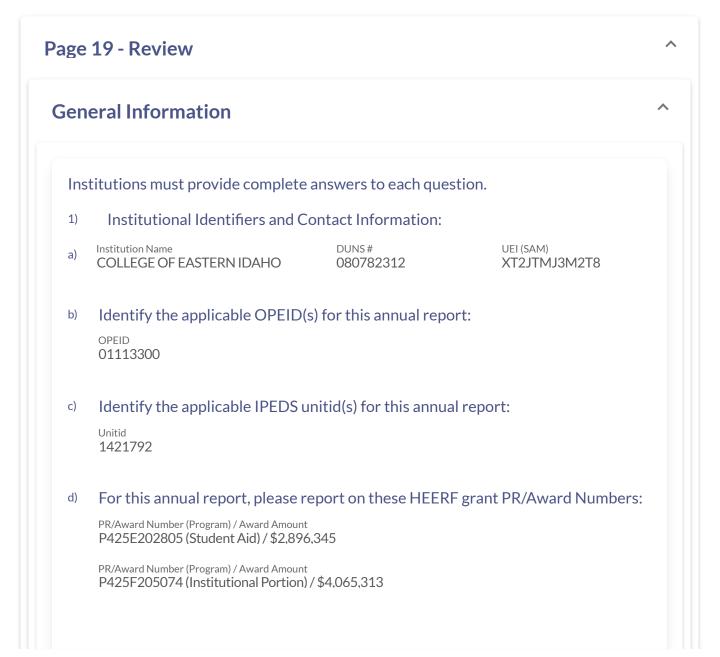


ESF / ESF Reporting / HEER - 080782312 - Year Three - Page 19 - Review

HEER

# Recipient Reporting Data Collection - Year Three

Submitted: penny.lyon@cei.edu - 3/22/2023, 10:02:10 AM



Did you expend all of your HEERF I, II, & III funds available prior to the end of the reporting period, making this your final annual report?



If your institution did not expend all available HEERF grant funds by the end of the reporting period, and will not have any HEERF expenditures to report after the current reporting period, please respond "YES" indicating that this will be your final annual report.

### **Websites**

^

- 3) Reporting on institution websites:
  - a) HEERF quarterly reporting webpage URL:

Quarterly Reporting URL https://cei.edu/covid-19-information/cares-act/institutional-grant-reporting

Student and Institutional Portion Reporting: Provide all active website URLs posted by your campus, or by the institution on behalf of your campus(es), as required by the public posting requirement from the May 13, 2021 notice in the Federal Register<sup>2</sup> for the student and institutional portion including any active URLs that provide archived information.<sup>3</sup>

Student and Institutional Portion URL

https://cei.edu/covid-19-information/cares-act/student-grant-reporting

Student and Institutional Portion URL

https://cei.edu/covid-19-information/crrsa-act

Student and Institutional Portion URL

https://cei.edu/covid-19-information/cares-act/arp-grants

<sup>3</sup>Include active landing/portal page(s) for quarterly reporting webpage(s). In addition, report any active quarterly reporting webpage(s) not referenced or linked from landing or portal pages including those that were published prior to quarterly reporting guidance

(https://www2.ed.gov/about/offices/list/ope/heerfquarterlyreport2022.pdf)

# **How Aid Helped**



4) How has HEERF helped your institution and your students?

<sup>&</sup>lt;sup>2</sup>See https://www.federalregister.gov/d/2021-10196

a) HEERF enabled my institution to continue offering planned programs (i.e., programs of study listed in our course catalog) that were at risk of discontinuation due to pandemic-related factors

Strongly disagree	Disagree	Neutral	Agree	Strongly agree	N/A	Unable to Determine
-------------------	----------	---------	-------	----------------	-----	---------------------

b) HEERF enabled my institution to keep student net prices similar to prepandemic levels

Strongly disagree Disa	agree Neutral	Agree Strongly agree	N/A	Unable to Determine
------------------------	---------------	----------------------	-----	---------------------

Net price refers to costs covered by students and their families and is calculated by adding tuition, fees, books, supplies, and living costs and subtracting grant and/or scholarship aid (e.g., Pell grants, school-based grants, merit scholarships)

c) HEERF enabled my institution to keep students enrolled by providing them with electronic devices and Internet access

Strongly disagree	Disagree	Neutral	Agree	Strongly agree	N/A	Unable to Determine	

d) HEERF enabled my institution to keep students enrolled who were at risk of dropping out due to pandemic-related factors by providing direct financial support to students

Strongly disagree	Disagree	Neutral	Agree	Strongly agree	N/A	Unable to Determine	

e) HEERF enabled my institution to keep faculty, staff, employees, and contractors at full salary levels who were at risk of unemployment due to pandemic-related factors

f) HEERF enabled my institution to purchase COVID tests, health screening, and the healthcare needed to help students and faculty

Strongly disagree	Disagree	Neutral	Agree	Strongly agree	N/A	Unable to Determine
-------------------	----------	---------	-------	----------------	-----	---------------------

# **Aid Determination**

- How did your institution determine which students received emergency financial aid grants to students and how much each student would receive? Please indicate if any of the following strategies were used at least once during the reporting period
- a) Did you ask students to apply for funds?



i) Did you use that application to determine the amount of a student's emergency financial aid grant?



- What needs did you prioritize to determine the amount of the student's award?
  - a) Food



b) Housing

Yes	No

 c) Course materials (nontechnology)



d) Technology



e) Health care



f) Child care



g) Transportation



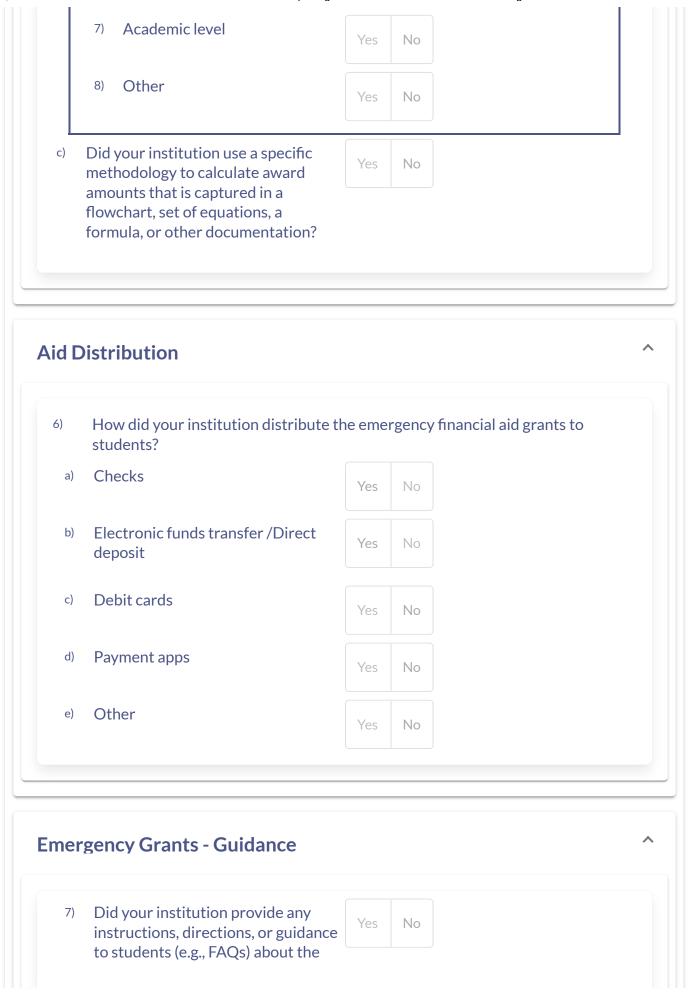
h) Lost income (e.g., Loss of Employment/Reduced Income)



i) Other

Yes No

	s c	tude locu	our application require ents to submit supporting mentation of their needs or ulty meeting expenses?	Yes	No			
b)	adm data HEE dete	inist tha RF- ermi	use any institutional crative data (pre-existing t did not come from a specific application form) in hing the amount of funds I to students?	Yes	No			
	i)		nich of these student factors dermination process?	id you <sub>l</sub>	orioritize	in the grant	:	
	1)	tim of o	rollment intensity (i.e., full- ne/part-time status, number credits the student is taking,	Yes	No			
		etc	:.)					
	2)	Loc	cation (i.e., branch campus)	Yes	No			
	3)	Pel	l Grant eligibility	Yes	No			
	4)	FA	FSA data elements	Yes	No			
	;	a)	Which FAFSA data elements	did yo	u use?			
		i)	FAFSA Family Income	Yes	No			
		ii)	Estimated Family Contribution	Yes	No			
		iii)	Independent/Dependent status	Yes	No			
	5)		-campus/distance education tus	Yes	No			
	6)		-campus/off-campus living angements	Yes	No			



emergency financial aid grants upon disbursement?

# **Emergency Grants - Counts, Student, and Institution Funds**

^

- 8) What percentage of students received emergency grants and how much did students receive in emergency grants by fund type and student type?

  Note: Institutions must provide complete answers to each question.
- a) Complete the following table:

When IPEDS definitions apply (categories labeled with "(IPEDS categories)" in the form), use the same category for each student that is used to report to IPEDS. For the second and third annual HEERF reports (reporting on calendar years 2021 and 2022 in early 2022 and early 2023 respectively), if a student is not reported to IPEDS, for example because they are not enrolled for credit in courses that could lead to an award, then report that student under "Students not categorized in IPEDS." In the fourth, and fifth annual HEERF reports "Students not categorized in IPEDS" will no longer be an option in the form and institutions will need to track all of their students (regardless of if they would be included in IPEDS enrollment counts) and categorize them using the IPEDS classification methodology

**Emergency Financial Aid Grants Awarded to Students**: Report only disbursements related to Emergency Financial Aid Grants including using those grants to satisfy outstanding accounts. Any disbursements unrelated to Emergency Financial Aid Grants should not be included in the reported expenditures

	Undergraduate <sub>6</sub> full-time <sub>8</sub> Pell grant recipients <sub>9</sub>	Undergraduate <sub>6</sub> full-time <sub>8</sub> Non- Pell grant recipients <sub>10</sub>	Undergraduate <sub>6</sub> part-time Pell  grant recipients	Undergraduate <sub>6</sub> part-time Non- Pell grant recipients	Gra full reci
Number of Students How many students were enrolled? (unduplicated count for the reporting period)	Number 466	Number 376	Number 465	Number 650	Numb O
Number of HEERF Student Recipients – Emergency Grants to	Number O	Number O	Number O	Number O	Numb(

	Undergraduate <sub>6</sub> full-time <sub>8</sub> Pell grant recipients <sub>9</sub>	Undergraduate <sub>6</sub> full-time <sub>8</sub> Non- Pell grant recipients <sub>10</sub>	Undergraduate <sub>6</sub> part-time Pell  grant recipients	Undergraduate <sub>6</sub> part-time Non- Pell grant recipients	Gra full reci
Students (unduplicated) How many students received HEERF emergency financial aid grants? (unduplicated across all HEERF sections)					
HEERF (a)(1) Student Aid Portion Amount Disbursed What was the amount disbursed directly to students as Emergency Financial Aid Grants?	Amount	Amount	Amount	Amount	Amoui
	\$ 0.00	\$ 0.00	\$ 0.00	\$0.00	\$ 0.0
HEERF (a)(1) Student Aid Portion Amount Disbursed What was the amount of Emergency Financial Aid Grants applied to satisfy student's outstanding account balance upon	Amount	Amount	Amount	Amount	Amoui
	\$ 0.00	\$ 0.00	\$ 0.00	\$ 0.00	\$ 0.0

	Undergraduate <sub>6</sub> full-time <sub>8</sub> Pell grant recipients <sub>9</sub>	Undergraduate <sub>6</sub> full-time <sub>8</sub> Non- Pell grant recipients <sub>10</sub>	Undergraduate <sub>6</sub> part-time Pell  grant recipients	Undergraduate <sub>6</sub> part-time Non- Pell grant recipients	Gra full reci
receiving affirmative written consent from students to do so? If funds were not used for this purpose, report \$0. Include only amounts that benefited students who directly received Emergency Financial Aid Grants.					
HEERF (a)(1) Institutional Portion Amount Disbursed What was the amount disbursed directly to students as Emergency Financial Aid Grants?	Amount	Amount	Amount	Amount	Amour
	\$ 0.00	\$ 0.00	\$ 0.00	\$ 0.00	\$ 0.0
HEERF (a)(1) Institutional Portion Amount Disbursed What was the amount of Emergency Financial Aid Grants	Amount	Amount	Amount	Amount	Amoui
	\$ 0.00	\$ 0.00	\$ 0.00	\$ 0.00	\$ 0.0

	Undergraduate <sub>6</sub> full-time <sub>8</sub> Pell grant recipients <sub>9</sub>	Undergraduate <sub>6</sub> full-time <sub>8</sub> Non- Pell grant recipients <sub>10</sub>	Undergraduate <sub>6</sub> part-time Pell  grant recipients	Undergraduate <sub>6</sub> part-time Non- Pell grant recipients	Gra full reci
applied to					
satisfy					
student's					
outstanding					
account					
balances					
upon					
receiving					
affirmative					
written					
consent from					
students to					
do so? If					
funds were					
not used for					
this purpose,					
report \$0.					
Include only					
amounts that					
benefited					
students who					
directly					
received					
Emergency					
Financial Aid					
Grants.					
If funds were used					
to discharge					
account balances					
as lost revenue					
using institutional					
funds without					
affirmative written					
consent, do not report here, report					
in 9b as unpaid					
student accounts					
receivable or other					
student account					
debts.					

<sup>6</sup>For students in both undergraduate and graduate categories, classify as a graduate student.

<sup>7</sup>Students that are not considered undergraduate or graduate students, for example, non-credit students.

<sup>8</sup>For students who had multiple enrollment intensities, classify as full-time.

<sup>9</sup>Designate the student as a Pell grant recipient if the student was a Pell grant recipient at any time within the applicable reporting period.

<sup>10</sup>Includes non-FAFSA filers.

# **Emergency Grants - (a)(2), (a)(3), and (a)(4) Funds**

^

Your institution did not receive an award from these programs.

# **Emergency Grants - Min/Max, Calculated Totals, and Averages**

^

- What percentage of students received emergency grants and how much did students receive in emergency grants by fund type and student type?

  Note: Institutions must provide complete answers to each question.
- a) Complete the following table:

When IPEDS definitions apply (categories labeled with "(IPEDS categories)" in the form), use the same category for each student that is used to report to IPEDS. For the second and third annual HEERF reports (reporting on calendar years 2021 and 2022 in early 2022 and early 2023 respectively), if a student is not reported to IPEDS, for example because they are not enrolled for credit in courses that could lead to an award, then report that student under "Students not categorized in IPEDS." In the third, fourth, and fifth annual HEERF reports "Students not categorized in IPEDS" will no longer be an option in the form and institutions will need to track all of their students (regardless of if they would be included in IPEDS enrollment counts) and categorize them using the IPEDS classification methodology

Emergency Financial Aid Grants Awarded to Students: Report only disbursements related to Emergency Financial Aid Grants including using those grants to satisfy outstanding accounts. Any disbursements unrelated to Emergency Financial Aid Grants should not be included in the reported expenditures

Undergraduate <sub>6</sub>
full-time <sub>8</sub> Pell
grant
recipients <sub>9</sub>

Undergraduate<sub>6</sub>
full-time<sub>8</sub> NonPell grant
recipients<sub>10</sub>

Undergraduate<sub>6</sub> part-time Pell grant recipients Undergraduate<sub>6</sub>
part-time NonPell grant
recipients

Graduat full-time recipien

	Undergraduate <sub>6</sub> full-time <sub>8</sub> Pell grant recipients <sub>9</sub>	Undergraduate <sub>6</sub> full-time <sub>8</sub> Non- Pell grant recipients <sub>10</sub>	Undergraduate <sub>6</sub> part-time Pell  grant recipients	Undergraduate <sub>6</sub> part-time Non- Pell grant recipients	Graduat full-time recipien
Minimum and maximum award Minimum (non-zero amount) combined (combined across HEERF funds) amount awarded to any one student who received any HEERF funds.	Amount	Amount	Amount	Amount	Amount
	\$ 0.00	\$ 0.00	\$ 0.00	\$ 0.00	\$ 0.00
Minimum and maximum award Maximum combined (combined across HEERF funds) amount awarded to any one student who received any HEERF funds.	Amount	Amount	Amount	Amount	Amount
	\$ 0.00	\$ 0.00	\$ 0.00	\$ 0.00	\$ 0.00
HEERF Amount of Grants	Amount \$0.00	Amount \$0.00	Amount \$0.00	Amount \$0.00	Amount \$0.00

	Undergraduate <sub>6</sub> full-time <sub>8</sub> Pell grant recipients <sub>9</sub>	Undergraduate <sub>6</sub> full-time <sub>8</sub> Non- Pell grant recipients <sub>10</sub>	Undergraduate <sub>6</sub> part-time Pell grant recipients	Undergraduate <sub>6</sub> part-time Non- Pell grant recipients	Graduat full-time recipien
Disbursed What was the amount of grants disbursed to students through all HEERF funds?					
Average HEERF Amount Awarded Among students who received HEERF emergency financial aid grants, what was the average award amount per student?	Amount	Amount	Amount	Amount	Amount

 $<sup>^6\</sup>mathrm{For}$  students in both undergraduate and graduate categories, classify as a graduate student.

<sup>&</sup>lt;sup>7</sup>Students that are not considered undergraduate or graduate students, for example, non-credit students.

 $<sup>^8 \</sup>mbox{For students}$  who had multiple enrollment intensities, classify as full-time.

 $<sup>^{9}</sup>$ Designate the student as a Pell grant recipient if the student was a Pell grant recipient at any time within the applicable reporting period.

<sup>&</sup>lt;sup>10</sup>Includes non-FAFSA filers.

### **Emergency Grants - Title IV**

- 8) What percentage of students received emergency grants and how much did students receive in emergency grants by fund type and student type?

  Note: Institutions must provide complete answers to each question.
- b) Among the students enrolled in your institution, how many were NOT Title IV eligible throughout their enrollment during the reporting period?

  Enrolled Students Not Eligible 839

Based on the Department's Final Regulations issued on May 14, 2021 (86 FR 26608, available at https://www.federalregister.gov/d/2021-10190), students are not required to be eligible for Title IV student financial aid in order to receive HEERF emergency financial aid grants. Title IV eligibility for this question is based on the number of students for whom the institution has received an Institutional Student Information Record (ISIR) plus the number of students who completed any alternative form developed by the institution. In reporting these data, students should be classified as Title IV eligible if they were determined to be Title IV eligible at any point during the reporting period.

- The percentage of students enrolled in your institution who were NOT Title IV eligible throughout their enrollment during the reporting period is Percentage of Enrolled Students Not Eligible 42.87%
- c) Among students who received emergency financial aid grants, how many were NOT Title IV eligible throughout their enrollment during the reporting period?

  Students Not Eligible Who Received Grants
  0
  - i) The percentage of students who received emergency financial aid grants who were not Title IV eligible throughout their enrollment during the reporting period is

Percentage of Students Not Eligible Who Received Grants 0.00%

# **Emergency Grants - Race/Ethnicity**

What percentage of students received emergency grants and how much did students receive in emergency grants by fund type and student type?

Note: Institutions must provide complete answers to each question.

d) What number of students were enrolled, what number received emergency grants, and how much grant aid did the students receive by IPEDS race/ethnicity categories?

Race/Ethnicity (IPEDS categories)	Enrolled student count (unduplicated)	Number of students who received at least one Emergency Financial Aid Grant (unduplicated)	What was the total amount of Emergency Financial Aid Grants disbursed to students through all HEERF funds?	Average HEERF Amount Awarded
American Indian or Alaska Native	Count 20	Number O	Amount \$0.00	Amai int
Asian	Count 17	Number O	Amount \$0.00	Λ
Black or African American	Count 21	Number O	Amount \$0.00	Amount
Hispanic/Latino	Count 393	Number O	Amount \$0.00	Λ
Native Hawaiian or Other Pacific Islander	Count 10	Number O	Amount \$ 0.00	Amount
White	Count 1,381	Number O	Amount \$ 0.00	Amount
Two or more races	Count 45	Number O	Amount \$0.00	Amount
Race/ethnicity unknown	Count 70	Number O	Amount \$0.00	Amount
Nonresident alien				

	Count 0	Number 0	Amount \$ 0.00	A
Students not categorized in IPEDS	Count O	Number O	Amount \$ 0.00	Amount

# **Emergency Grants - Gender and Age**

- What percentage of students received emergency grants and how much did students receive in emergency grants by fund type and student type?

  Note: Institutions must provide complete answers to each question.
- e) What number of students were enrolled, what number received emergency grants, and how much grant aid did the students receive by IPEDS gender categories?

Gender/Age (IPEDS categories)	Enrolled student count (unduplicated)	Number of students who received at least one Emergency Financial Aid Grant (unduplicated)	What was the total amount of grants disbursed to students through all HEERF funds?	Average HEERF Amount Awarded
Men	Count 695	Number O	Amount \$0.00	Amount
Women	Count 1,262	Number O	Amount \$ 0.00	Amount
Students not categorized in IPEDS	Count O	Number O	Amount \$ 0.00	Amount

f) What number of students were enrolled, what number received emergency grants and how much grant aid did the students receive by IPEDS age categories?

Institutions should follow IPEDS Fall enrollment guidelines (https://nces.ed.gov/ipeds/use-the-data/survey-components/8/fall-enrollment) for when to capture a student's age. For example, institutions operating on a traditional academic year calendar (semester, trimester, quarter, or 4-1-4) report Fall enrollment as of the

institution's official fall reporting date or October 15. Institutions operating on a calendar that differs by program or that enrolls students on a continuous basis (referred to as program reporters) report Fall enrollment as students enrolled any time during the period August 1 and October 31.

Ages 25 and older	Count 859	Number O	Amount \$ 0.00	Amount
Ages 24 and younger	Count 1,098	Number O	Amount \$ 0.00	Amount
Age not available in administrative records (e.g., IPEDS, FAFSA, etc.)	Count O	Number O	Amount \$0.00	Amount

# **Institutional Expenditures**

- 9) Institutional expenditures
- a) Provide the total amount of HEERF funds expended during the reporting period on each of the following categories:

Providing additional Emergency Financial Aid Grants to students.

 $\begin{array}{ll} \mbox{Amount in (a)(1) institutional do...} & \mbox{Amount in (a)(2) dollars, if applic...} \\ \mbox{\$0.00} & \mbox{\$0.00} & \mbox{\$0.00} \end{array}$ 

Explanatory Notes

Using Emergency Financial Aid Grants to cover student outstanding account balances for costs such as debt forgiveness, room, board, tuition, or fees.

Amount in (a)(1) institutional do... \$0.00

Amount in (a)(2) dollars, if applic... \$0.00

Amount in (a)(3) dollars, if applic... \$0.00

Explanatory Notes 0	ESF Reporting - HEER - 08078231	2 - Teal Tillee - Fage 19 - Review
Indirect cost recovery/s	facilities and administrati	ve costs charged on the
Amount in (a)(1) institutional do $\$ 0.00$	Amount in (a)(2) dollars, if applic \$ 0.00	Amount in (a)(3) dollars, if applic \$ 0.00
Explanatory Notes 0		11-
	oviding additional techno	
Amount in (a)(1) institutional do \$ 0.00	Amount in (a)(2) dollars, if applic \$ 0.00	Amount in (a)(3) dollars, if applic \$ 0.00
Explanatory Notes		11-

Providing or subsidizing the costs of high-speed internet to students or faculty to transition to an online environment.

Amount in (a)(1) institutional do $\$ 0.00$	Amount in (a)(2) dollars, if applic \$ 0.00	Amount in (a)(3) dollars, if applic \$ 0.00
Explanatory Notes		

Subsidizing off-campus housing costs due to dormitory closures or decisions to limit housing to one student per room; subsidizing housing costs to reduce housing density; paying for hotels or other off-campus housing for students who need to be isolated; paying travel expenses for students who need to leave campus early due to coronavirus infections or campus interruptions.

Amount in (a)(1) institutional do... Amount in (a)(2) dollars, if applic... Amount in (a)(3) dollars, if applic... \$0.00 \$0.00 \$0.00

\$0.00 \$0.00 \$0.00  Explanatory Notes  O  Costs related to operating additional class sections to enable social distancing, such as those for hiring more instructors and increasing campus hours of operations.  Amount in (a)(1) institutional do Amount in (a)(2) dollars, if applic Amount in (a)(3) dollars, if appli \$97,423.17  Explanatory Notes  it database personnel to build out virtual campus	Explanatory Notes 0		-/-
Explanatory Notes  O  Costs related to operating additional class sections to enable social distancing, such as those for hiring more instructors and increasing campus hours of operations.  Amount in (a)(1) institutional do Amount in (a)(2) dollars, if applic \$97,423.17  Amount in (a)(1) institutional do \$0.00  Amount in (a)(2) dollars, if applic \$0.00  Explanatory Notes it database personnel to build out virtual campus  Construction, Renovation, and Real Property Projects.  The Consolidated Appropriations Act, 2022 (P.L. 117-103), signed into law by President Biden on March 15, 2022, expanded the allowable uses of funds for IHEs that received funds under the HEER (a)(2) programs (ALN 84.425); T84.425K; 84.425M). Specifically, IHEs that received HEE (a)(2) grant funds now may expend them on the acquisition of real property, renovations, or construction related to preventing, preparing for, and responding to the coronavirus. Before commencing any renovations, construction, or real property projects supported by HEERF (a)(2) grant funds, grantees must receive approval for the project from the Department.	pre-packaged meals, or	to add hours to food serv	
Costs related to operating additional class sections to enable social distancing, such as those for hiring more instructors and increasing campus hours of operations.  Amount in (a)(1) institutional do  \$ 4 mount in (a)(2) dollars, if applic  \$ 0.00  Amount in (a)(3) dollars, if applic  \$ 0.00  Explanatory Notes it database personnel to build out virtual campus  Construction, Renovation, and Real Property Projects. The Consolidated Appropriations Act, 2022 (P.L. 117-103), signed into law by President Biden on March 15, 2022, expanded the allowable uses of funds for IHEs that received funds under the HEER (a)(2) programs (ALN 84.425J; T84.425K; 84.425L; 84.425M). Specifically, IHEs that received HEER (a)(2) grant funds now may expend them on the acquisition of real property, renovations, or construction related to preventing, preparing for, and responding to the coronavirus. Before commencing any renovations, construction, or real property projects supported by HEERF (a)(2) grant funds, grantees must receive approval for the project from the Department.			Amount in (a)(3) dollars, if applie \$ 0.00
distancing, such as those for hiring more instructors and increasing campus hours of operations.  Amount in (a)(1) institutional do Amount in (a)(2) dollars, if applic Amount in (a)(3) dollars, if appli \$97,423.17 \$0.00 \$0.00  Explanatory Notes it database personnel to build out virtual campus  Construction, Renovation, and Real Property Projects.  The Consolidated Appropriations Act, 2022 (P.L. 117-103), signed into law by President Biden on March 15, 2022, expanded the allowable uses of funds for IHEs that received funds under the HEER (a)(2) programs (ALN 84.425J; T84.425K; 84.425L; 84.425M). Specifically, IHEs that received HEE (a)(2) grant funds now may expend them on the acquisition of real property, renovations, or construction related to preventing, preparing for, and responding to the coronavirus. Before commencing any renovations, construction, or real property projects supported by HEERF (a)(2) grant funds, grantees must receive approval for the project from the Department.			
Explanatory Notes it database personnel to build out virtual campus  Construction, Renovation, and Real Property Projects.  The Consolidated Appropriations Act, 2022 (P.L. 117-103), signed into law by President Biden on March 15, 2022, expanded the allowable uses of funds for IHEs that received funds under the HEER (a)(2) programs (ALN 84.425J; T84.425K; 84.425L; 84.425M). Specifically, IHEs that received HEER (a)(2) grant funds now may expend them on the acquisition of real property, renovations, or construction related to preventing, preparing for, and responding to the coronavirus. Before commencing any renovations, construction, or real property projects supported by HEERF (a)(2) grant funds, grantees must receive approval for the project from the Department.	distancing, such as thos	se for hiring more instruct	
Construction, Renovation, and Real Property Projects.  The Consolidated Appropriations Act, 2022 (P.L. 117-103), signed into law by President Biden on March 15, 2022, expanded the allowable uses of funds for IHEs that received funds under the HEER (a)(2) programs (ALN 84.425J; T84.425K; 84.425L; 84.425M). Specifically, IHEs that received HEER (a)(2) grant funds now may expend them on the acquisition of real property, renovations, or construction related to preventing, preparing for, and responding to the coronavirus. Before commencing any renovations, construction, or real property projects supported by HEERF (a)(2) grant funds, grantees must receive approval for the project from the Department.			Amount in (a)(3) dollars, if applies \$0.00
Construction, Renovation, and Real Property Projects. The Consolidated Appropriations Act, 2022 (P.L. 117-103), signed into law by President Biden on March 15, 2022, expanded the allowable uses of funds for IHEs that received funds under the HEER (a)(2) programs (ALN 84.425J; T84.425K; 84.425L; 84.425M). Specifically, IHEs that received HEEI (a)(2) grant funds now may expend them on the acquisition of real property, renovations, or construction related to preventing, preparing for, and responding to the coronavirus. Before commencing any renovations, construction, or real property projects supported by HEERF (a)(2) grant funds, grantees must receive approval for the project from the Department.		build out virtual campus	
Amount in (a)(2) dollars, if applicable \$ 0.00	The Consolidated Appropriations March 15, 2022, expanded the a (a)(2) programs (ALN 84.425J; T8 (a)(2) grant funds now may expension construction related to preventing commencing any renovations, confunds, grantees must receive apprendiculate in explanatory notes, title Amount in (a)(2) dollars, if applicable	Act, 2022 (P.L. 117-103), signed in allowable uses of funds for IHEs that 34.425K; 84.425L; 84.425M). Spected them on the acquisition of real property projects aroval for the project from the Depart (s) of construction, renovation, and	nto law by President Biden on received funds under the HEERF cifically, IHEs that received HEERF operty, renovations, or he coronavirus. Before supported by HEERF (a)(2) grantment.

Purchasing, leasing, or renting additional instructional equipment and supplies (such as laboratory equipment or computers) to reduce the number of students sharing equipment or supplies during a single class period and to provide time for disinfection between uses.

ESF -	ESF Reporting - HEER - 080782312	2 - Year Three - Page 19 - Review
Amount in (a)(1) institutional do \$357,619.28	Amount in (a)(2) dollars, if applic \$ 0.00	Amount in (a)(3) dollars, if applic \$ 0.00
Explanatory Notes additional classroom equi	ipment. Less touch per stude	ent
		//
	staff training in online ins who are providing traini ies.	
Amount in (a)(1) institutional do \$ 5,750.00	Amount in (a)(2) dollars, if applic \$ 0.00	Amount in (a)(3) dollars, if applic \$ 0.00
Explanatory Notes  online teaching instruction	n	4
enable distance learning	enting additional equipm g, or upgrading campus w ng lots or public spaces, e	i-fi access or extending
Amount in (a)(1) institutional do \$ 235,639.56	Amount in (a)(2) dollars, if applic \$ 0.00	Amount in (a)(3) dollars, if applic \$ 0.00
Explanatory Notes  online application license	s, class recording set up	//
coronavirus in accordar Include campus safety and operat	-based practices to monitice with public health guitions activities here. To the extent the those activities in the explanatory	delines. at campus safety and operations
Amount in (a)(1) institutional do \$ 125,617.71	Amount in (a)(2) dollars, if applic \$ 0.00	Amount in (a)(3) dollars, if applic \$ 0.00
Explanatory Notes Tracers, virtual campus bu	uild sanitation supplies	

Conducting direct outreach to financial aid applicants about the opportunity to receive a financial aid adjustment due to the recent unemployment of a family member or independent student, or other circumstances, described in section 479A of the Higher Education Act of 1965.

Amount in (a)(1) institutional do \$ 0.00	Amount in (a)(2) dollars, if applic \$ 0.00	Amount in (a)(3) dollars, if applic \$ 0.00
Explanatory Notes		
		11-
Replacing lost revenue	from all sources.	
Please see the Department's HEE	RF Lost Revenue FAQs (March 19, 2 tely included in an estimate of lost r	
Amount in (a)(1) institutional do \$ 0.00	Amount in (a)(2) dollars, if applic \$ 0.00	Amount in (a)(3) dollars, if applic \$ 0.00
Explanatory Notes		
Ü		
Other Uses of (a)(1) Ins	titutional Portion funds.	
Amount in (a)(1) institutional do \$ 92,850.95		
Explanatory Notes		
mental health		,
Other uses of (a)(2) or (	a)(3) funds, if applicable.	
	Amount in (a)(2) dollars, if applic \$ 0.00	Amount in (a)(3) dollars, if applic \$ 0.00
Explanatory Notes		
0		
		11-2
Annual Institutional Exp	penditures for each Prog	ram
Amount in (a)(1) institutional do \$914,900.67	Amount in (a)(2) dollars, if applic \$0.00	Amount in (a)(3) dollars, if applic \$0.00
Total of Institutional Ar	nnual Expenditures	

Amount in all institutional dollars \$914,900.67

#### **Lost Revenue**

b) Estimate how much of the lost revenue reported above came from revenue lost from each of the following sources:

These categories are the categories described in Question 3 of the HEERF Lost Revenue FAQs (March 19, 2021, available at https://www2.ed.gov/about/offices/list/ope/heerflostrevenuefaqs.pdf).

Academic Resources

Estimated Amount \$ 0.00

Unpaid student accounts receivable or other student account debts (including tuition, fees, and institutional

Estimated Amount \$ 0.00

charges)

Room and board

Estimated Amount \$ 0.00

Enrollment declines, including reduced tuition, fees, and institutional charges

Estimated Amount \$0.00

Supported research

Estimated Amount \$ 0.00

Summer terms and camps

Estimated Amount \$ 0.00

Auxiliary services sources

Estimated Amount \$ 0.00

Cancelled ancillary events

Estimated Amount \$ 0.00

Disruption of food service

Estimated Amount \$ 0.00

### **Dormitory** services

**Estimated Amount** \$0.00

#### Childcare services

**Estimated Amount** \$0.00

# Use of facilities or

venues, including external events such as weddings. receptions, or conferences (other than facilities associated with sectarian

**Estimated Amount** \$0.00

instruction or religious worship)

### **Bookstore** revenue

**Estimated Amount** \$0.00

#### Parking revenue

**Estimated Amount** \$0.00

#### Lease revenue

**Estimated Amount** \$0.00

#### Royalties

**Estimated Amount** \$0.00

#### Other operating revenue

Estimated Amount \$0.00

# Total (a)(1) lost

revenue funds revenue funds

Total (a)(2) lost Total (a)(3) lost

revenue funds

**TOTAL LOST REVENUE HEERF** 

\$0.00

\$0.00

\$0.00

\$0.00

Estimated amounts need to sum to amounts reported in 9a

Briefly describe the "other operating revenue" reported above:

**Brief description** 

### **Enrollment - Academic**

10) Provide the unduplicated count of students who were enrolled at least once as a degree/certificate seeking student within the reporting period and their enrollment status at the end reporting period. The three statuses (completed, withdrawn, and still enrolled) need to add up to the total number of students enrolled.

# Enrollment status for all degree/certificate-seeking students for the current reporting period

a) Complete the following table for the applicable reporting period

	Number of degree/certificate seeking students	Number of degree/certificate seeking students who completed a program at your institution during the reporting period	Number of degree/certific seeking stude who did no complete dur the reportin period but we still enrolled your instituti (i.e., last enrollment record at the of the reportin period is not withdraw record.
Academic level UNDERGRADUATE STUDENTS For students in both undergraduate and graduate categories, classify as a graduate student	Number	Number	Number
	1,868	350	1,325
Academic level GRADUATE STUDENTS For students in both undergraduate and graduate categories, classify as a graduate student	Number	Number	Number
	0	O	O
Pell grant status (undergraduates only) PELL GRANT	Number	Number	Number
	931	190	656

RECIPIENTS  Designate the student as a Pell grant recipient if the student was a Pell grant recipient at any time within the applicable reporting period			
Pell grant status (undergraduates only) NON-PELL GRANT RECIPIENTS Designate the student as a Pell grant recipient if the student was a Pell grant recipient at any time within the applicable reporting period	Number	Number	Number
	937	160	669
Enrollment intensity PART-TIME For students who had multiple enrollment intensities, classify as full-time	Number	Number	Number
	1,026	100	739
Enrollment intensity FULL-TIME For students who had multiple enrollment intensities, classify as full-time	Number	Number	Number
	842	250	586

# **Enrollment - Race**

10) Provide the unduplicated count of students who were enrolled at least once as a degree/certificate seeking student within the reporting period and their enrollment status at the end reporting period. The three statuses (completed, withdrawn, and still enrolled) need to add up to the total number of students enrolled.

Enrollment status for all degree/certificate-seeking students for the current reporting period

# a) Complete the following table for the applicable reporting period

	Number of degree/certificate seeking students	Number of degree/certificate seeking students who completed a program at your institution during the reporting period	Number of degree/certific seeking studer who did not complete duri the reporting period but we still enrolled a your institutio (i.e., last enrollment record at the e of the reportin period is not withdraw reco
Race/ethnicity (IPEDS categories) AMERICAN INDIAN OR ALASKA NATIVE	Number	Number	Number
	20	3	13
Race/ethnicity (IPEDS categories) ASIAN	Number	Number	Number
	13	5	8
Race/ethnicity (IPEDS categories) BLACK OR AFRICAN AMERICAN	Number	Number	Number
	20	1	15
Race/ethnicity (IPEDS categories) HISPANIC/LATINO	Number	Number	Number
	381	64	249
Race/ethnicity (IPEDS categories) NATIVE HAWAIIAN OR OTHER PACIFIC ISLANDER	Number	Number	Number
	10	2	6

Race/ethnicity (IPEDS categories) WHITE	Number	Number	Number
	1,319	264	874
Race/ethnicity (IPEDS categories) TWO OR MORE RACES	Number	Number	Number
	40	3	29
Race/ethnicity (IPEDS categories) RACE/ETHNICITY UNKNOWN	Number	Number	Number
	65	8	52
Race/ethnicity (IPEDS categories) NONRESIDENT ALIEN	Number	Number	Number
	O	O	O

# **Enrollment - Gender/Age**

Provide the unduplicated count of students who were enrolled at least once as a degree/certificate seeking student within the reporting period and their enrollment status at the end reporting period. The three statuses (completed, withdrawn, and still enrolled) need to add up to the total number of students enrolled.

Enrollment status for all degree/certificate-seeking students for the current reporting period

a) Complete the following table for the applicable reporting period

	Number of degree/certificate seeking students	Number of degree/certificate seeking students who completed a program at your institution during the reporting period	Number of degree/certifica seeking studen who did not complete durin the reporting period but wer still enrolled a your institutio (i.e., last enrollment record at the er of the reportin period is not a withdraw recor
Gender (IPEDS categories) WOMEN	Number	Number	Number
	1,208	238	842
Gender (IPEDS categories) MEN	Number	Number	Number
	660	112	483
Age (IPEDS categories) AGES 25 AND OLDER	Number	Number	Number
	813	167	568
Age (IPEDS categories) AGES 24 AND YOUNGER	Number	Number	Number
	1,055	183	757
Age (IPEDS categories) AGE NOT AVAILABLE IN ADMINISTRATIVE RECORDS (E.G., IPEDS, FAFSA, ETC.)	Number	Number	Number
	O	O	O

#### **FTE Positions**

Provide the number of full-time equivalent (FTE) positions as of the listed reporting dates by IPEDS categories. (The number of FTE positions includes all staff regardless of whether the position is funded by Federal, State, local, or other funds—including instructional and non-instructional staff and contractors—and equals the sum of the number of full-time positions plus the full-time equivalent of the number of part-time positions).

#### Instructional Staff

An occupational category that is comprised of staff who are either: 1) Primarily Instruction or 2) Instruction combined with research and/or public service. The intent of the Instructional Staff category is to include all individuals whose primary occupation includes instruction at the institution.

Full-time equivalent (FTE) positions as of November 1, 2022

60

Non-Instructional Staff

Full-time equivalent (FTE) positions as of November 1, 2022

140

# **Accreditor Approval**



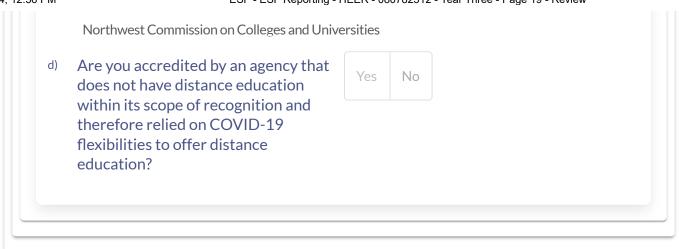
a) Did your institution receive temporary approval from your primary accreditor to offer distance education?



b) Did your institution receive permanent approval from your primary accreditor to offer distance education?



 Provide the name of your institution's primary accreditor that provided temporary and/or permanent approval



# **Site Resources**

- About the Data
- Grantee Help
- Data Download
- API Documentation
- Glossary
- **ESE** Contacts
- About the Data

- API Documentation
- Glossary
- **ESF** Contacts



www.covid-relief-data.ed.gov An official website of the Department of Education

#### **Website Policies**

Looking for U.S. government information and services? Visit USA.gov Looking for U.S. government information and services? Visit USA.gov

U.S. Department of Education

Contact Us
1-800-USA-LEARN

U.S. Department of Education

